ISO6.4: The Past, Present, and Future of Current Sensing

John Stevens

Navitas Semiconductor

Presented at APEC 2023 on 3/21/23.





About the author

John Stevens is currently Director of Business Development at Navitas Semiconductor and is based out of Dallas, TX, USA. He has held various power electronics IC product definition, development, and marketing leadership roles at Texas Instruments over the previous 12 years. He's supported customers in AC/DC mobile and consumer electronics, telecommunications power, as well as Industrial and Automotive bias supplies. John holds a Bachelor of Science degree in Electrical Engineering from Clarkson University, Potsdam, NY, USA.





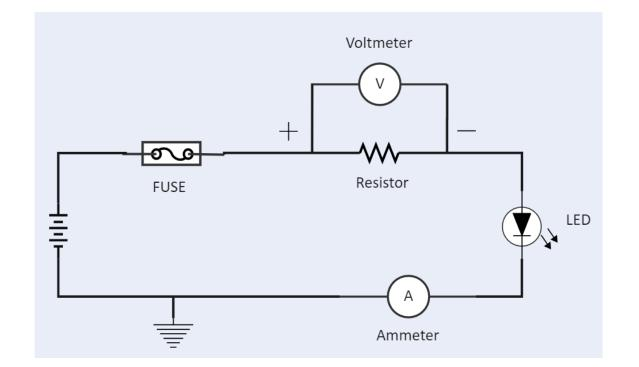
The task of sensing current Existing methods of current sensing and their benefits and challenges:

- Shunt resistors
- Current sense transformers
- Hall-effect
- AMR

New proposed method- Integrated "GaNSense" Impacts of optimized sensing and where it could go next

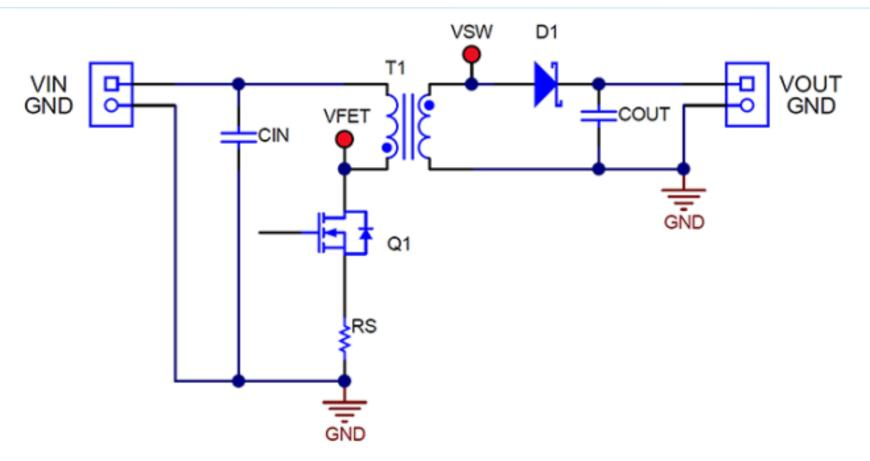


The task of sensing voltage and current



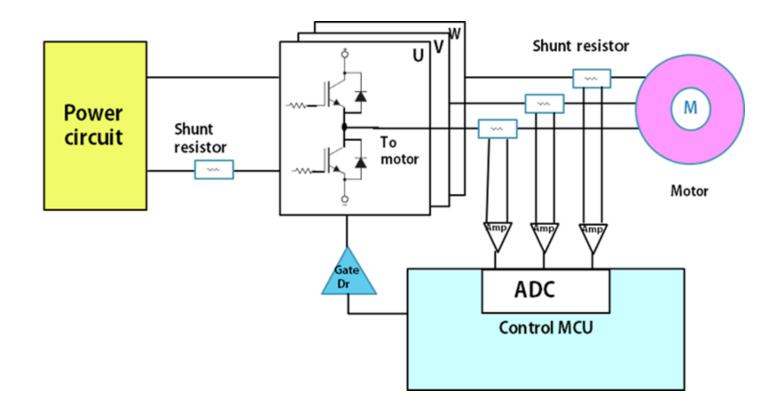
- Voltage and current are critical signals required to operate and control electronic systems
- Voltage can be sensed as high impedance without "disturbing" the system
- Current sensing often requires breaking the circuit design to insert an additional current sense element $$_{\rm 4\,of}$$

Power Converters: To control you must sense



What component doesn't belong here if we are trying to design a **high-efficiency** power converter?

Motor Drives: To control you must sense



What components do NOT belong here if we are trying to design a **high-efficiency** motor drive?



Benefits: Accurate, can sense low-value currents, can sense DC currents **Drawbacks:**

- Lossy- adding shunt loss element only to create voltage representation of current. Creates thermal challenges. Added source inductance slows turn on/off of switching elements. Tradeoff of accuracy vs. efficiency.
- Complicated- requires additional components, could require isolation, careful design. Can't easily sense bi-directional current.
- Slow- need to sense, condition signal, convert to digital, process, convert back to analog, act in some cases
- Large, expensive current shunts are needed. May require dedicated bias supplies and additional ICs.

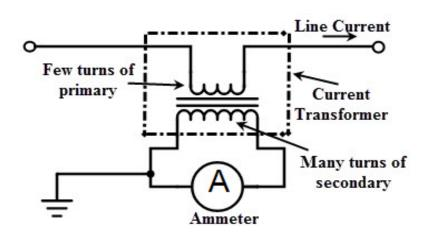




Benefits: Already isolated; can be used for high-side or low side sensing easily, lower power loss for high-current sensing, achieves signal gain with simple turns-ratio, no dedicated bias supply needed, naturally senses bi-directional current

Drawbacks:

- Can't sense DC current
- Duty-cycle limitations to prevent transformer saturation
- Large components; usually toroids



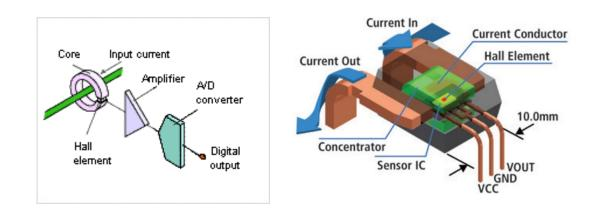




Benefits: Nearly "lossless", can measure DC currents

Drawbacks:

- Inaccurate at low current values. Sometimes requires zero-current offset design
- Distorted by external magnetic fields or specific mechanical orientations
- Requires dedicated hall sensor ICs and bias supplies and supporting circuitry
- Usually accurate for only a narrow current range of interest
- Relatively low bandwidth (<100 kHz)
- Comparatively more \$ than previous solutions listed

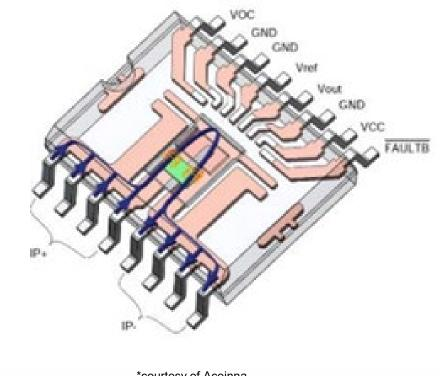


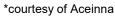
Anisotropic Magneto-Resistive (AMR) Sensing

Benefits: High Bandwidth(1.5MHz+), can measure AC and DC signals, small, resistant to external fields and noise, low offset error

Drawbacks:

- Dedicated IC required
- Bias supply needed
- New technology, limited vendors
- Comparatively more \$ than previous solutions listed

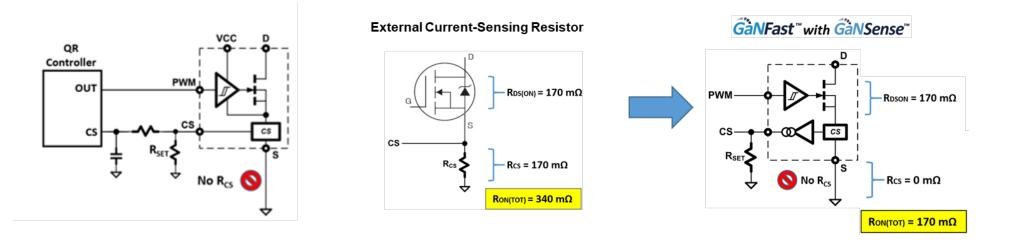






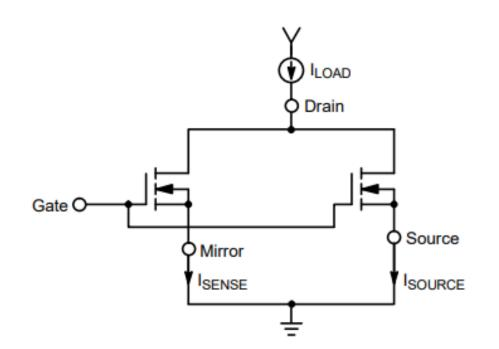
The future of current sensing and the power electronics building block

- Integrated "lossless current sensing" built in with the power FET device
- Removes shunt current resistor, hotspot, and parasitic inductance in FET source path
- Removes extra resistance, increases efficiency (Ex. +0.5% for 65 W QR Flyback)
- Localized and accurate; immune to noise/fields/ground-bounce
- Adjustable current limit through external R_{SET} outside power path
- Doesn't require any additional components or ICs or dedicated bias power

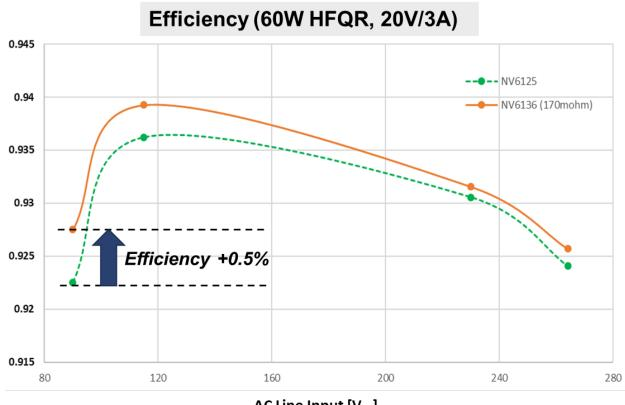


Benefits:

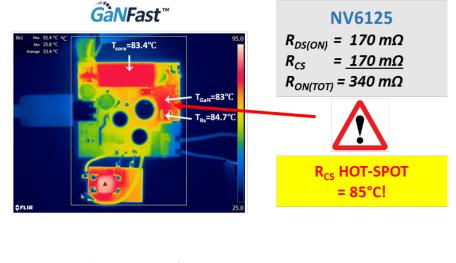
- Small "current-mirror" built in parallel monolithically with main power GaN FET, so-called "GaNSense"
- Negligible size/cost adder
- Well-matched devices. R_{DS(ON)} and temperature effects cancelled out naturally
- Sensing "mirror" FET R_{DS(ON)} ~1000-1500 times larger than main power FET. Negligible power loss.
 - I_{SENSE} then becomes ratio of I_{SOURCE} based on $R_{\text{DS(ON)}.}$

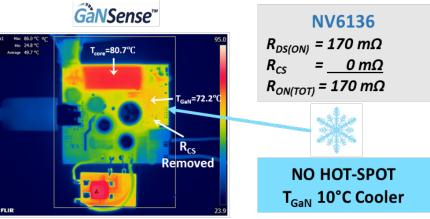


Higher Efficiency and less heat



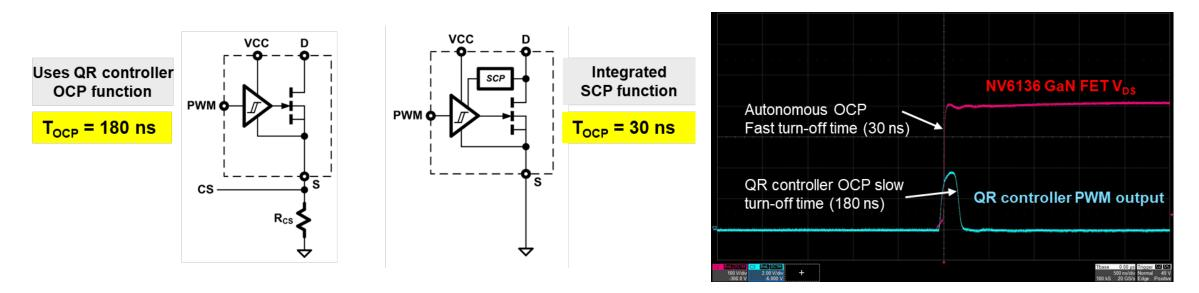
AC Line Input [V_{AC}]





Benefits:

- Localized sense+protection; higher reliability
- Faster; capable to operate at higher frequency

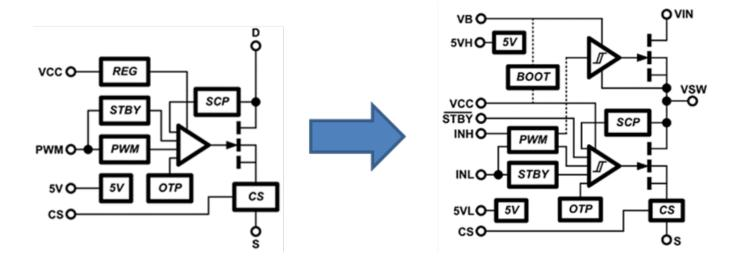




	<u>Bandwidth</u>	<u>Response</u>	Accuracy	<u>Requires</u>	Current	Power	<u>Relative</u>	<u>Sensing</u>
		<u>time</u>		bias supply	<u>Range</u>	Loss	<u>Size</u>	<u>cost</u>
Shunt Resistor +	kHz-10 MHz	300 ns-1 ms	1-5%	Yes	mA-A	mW-W	Medium	\$\$
OpAmp								
Current	60 Hz-1 MHz	300 ns-1 ms	3-5%	No	mA-kA	mW	Medium-	\$\$
Transformer							Large	
Hall Effect	kHz-100 kHz	10 us-1 ms	5-10%	Yes	A-kA	mW	Large	\$\$\$
AMR	Hz-1.5 MHz	<300 ns	0.6%-3%	Yes	mA-A	<40mW	Medium	\$\$\$
GaNSense Lossless	Hz-8 MHz	30-100 ns	2%	No	mA-A	<10mW	0	0
Current Sensing								

Where to next in current sensing?

- Power electronics "building blocks". Plug-and-play. Offloading central controllers for better accuracy and faster response.
- Higher Levels of integration in 1-switch and 2-switch power converters and motor drives
- Pushing the limits of accuracy/bandwidth/robustness as demands for efficiency and power density continue to increase
- New circuit topologies with high performance WBG power switches demands new current sensing



Thank you for your interest.

Author: John Stevens Email: john.stevens@navitassemi.com APEC 2023: Industrial Session ISO6.4

> <u>Special Thanks To:</u> Tom Ribarich (Navitas) Stephen Oliver (Navitas)



